

# SLPOWER MENB1040 Series

40 W Single Output External Power Adapter Medical Grade





Advanced Energy's SL Power MENB1040 series of desktop AC-DC external power adapter comprises four output models. All models feature medical safety approvals and accept a universal input of 100 to 240 VAC. MENB1040 series power adapters provide up to 40 Watts of output power with Impact-Resistant Polycarbonate enclosure and are ideal for applications that are used in environments where AC mains power may be noisy or unstable and equipment shutdown is not an option.

# SAFETY

- IEC/EN/CSA/UL60601-1
- CE Mark

# **AT A GLANCE**

### **Total Power**

40 Watts

# **Input Voltage**

100 to 240 VAC

### # of Outputs

Single



# **SPECIAL FEATURES**

- Approved to EN/IEC/UL60601-1 edition with isolation levels which satisfy the 2 MOPP requirements
- Desktop Styles
- Up to 40 W of AC-DC Power
- Impact-Resistant Polycarbonate Enclosure
- Meets EISA2007, CEC Efficiency Level V, EU (EC) No 278/2009 Phase II
- No load Power Consumption < 0.3W
- 5V to 24V Single Output Models
- >100,000 Hours MTBF
- 3 Years Warranty
- Modified and Custom Designs Available
- Regulated Output with Low Ripple
- RoHS Compliant

# **ELECTRICAL SPECIFICATIONS**

Input						
Input Range	100 to 240 VAC, ±10%, 47 to 63 Hz, 1Ø					
Input Current	0.9 A @ 100 VAC					
Inrush Current	60 A max., cold start @ 264 VAC input					
Input Fuses	Internal Primary Current Fuse provided (3.15A, 250Vac rated)					
Efficiency	Meets EISA2007, CEC Efficiency Level V, EU (EC) No 278/2009 Phase II					
No Load Input Power	<0.3 W					
Topology	Switching – Fixed Frequency Flyback					
Output						
Output Voltage	See models chart on page 4					
Output Power	See models chart for specific voltage model ratings					
Turn On Time	2 sec max, 115/230 Vac					
Hold Up Time	18 mS min. @ 115Vac, 60 mS min. @ 230 Vac					
Ripple and Noise	1% pk-pk max., 20MHz BW					
Line & Load Voltage Regulation	Line: +/- 1%, Load: +/-5%					
Minimum Load	Not required					
Output Cable	#18AWG (UL1185), 1,500mm, 2 conductor					
Output Connector	2.5mm barrel type (Ault #3), center contact (+ )					
Transient Response	500 us max, 50% load step					
Protection						
Overload Protection	Hiccup Mode					
Short Circuit Protection	Hiccup Mode					
EMC Specifications						
Safety Standards	Approved to EN/IEC/CSA/UL60601-1					
Radiated Emissions	EN55011 Class B, FCC Part 15, Class B.					
Conducted Emissions	EN55011 Class B, FCC Part 15, Class B.					
Line Frequency Harmonics	EN61000-3-2, Class A					
Voltage Fluctuations/Flicker	EN61000-3-3					
Static Discharge Immunity	EN61000-4-2, 6kV Contact Discharge, 8kV air discharge					
Radiated RF Immunity	EN61000-4-3, 3V/m					
EFT/Burst Immunity	EN61000-4-4, 2kV/5kHz.					
Line Surge Immunity	EN61000-4-5, 1kV differential, 2kV common-mode					
Conducted RF Immunity	EN61000-4-6, 3Vrms					
Power Frequency Magnetic Field Immunity	EN61000-4-8, 3A/m					
Voltage Dip Immunity	EN61000-4-11, Criteria A					
Isolation						
Isolation	Input to Output: 5656 VDC Input to Ground: 1500 VAC Output to Ground: 500 VDC					



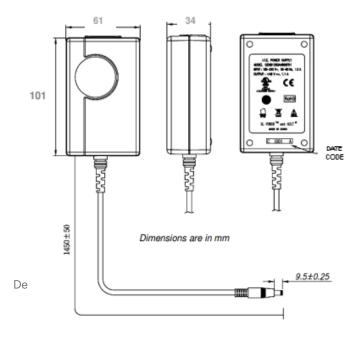
# **ENVIRONMENTAL SPECIFICATIONS**

Operating Temperature	0°C to 40°C. no derating			
Storage Temperature	-30°C to +85°C			
Relative Humidity	5% to 95%, non-condensing			
Weight	250 grams			
Case Material	Black 94V0 Polycarbonate			
Altitude	0 to 10,000 ft			
MTBF	>100,000 hours (calculated)			
Dimensions (W x L x H)	102mm x 60mm x 32mm			

Note:

All specifications are typical at nominal input, full load, at 25°C ambient unless noted.

# **MECHANICAL DRAWING**





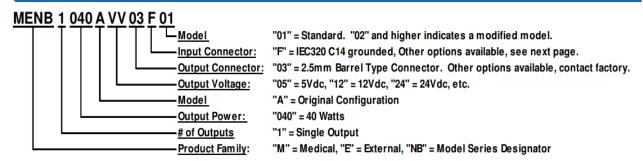
# **ORDERING INFORMATION**

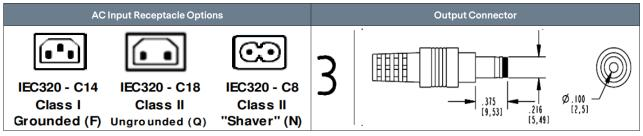
Model Number	Volts	Output Current	Output Power	Ripple & Noise <sup>1</sup>	Line Regulation	Load Regulation
MENB1040A0503F01	5.0 V	5.00 A	25.0 W	50mV pk-pk	± 1%	± 5%
MENB1040A0903F01	9.0 V	4.00 A	36.0 W	90mV pk-pk	± 1%	± 5%
MENB1040A1203F01	12.0 V	3.40 A	40.8 W	120mV pk-pk	± 1%	± 5%
MENB1040A1503F01	15.0 V	2.76 A	50.5 W	150mV pk-pk	± 1%	± 5%
MENB1040A1803F01	18.0 V	2.20 A	39.6 W	180mV pk-pk	± 1%	± 5%
MENB1040A2403F01	24.0 V	1.70 A	40.8 W	240mV pk-pk	± 1%	± 5%

### Notes:

1. Part numbers above include #3 output connector and IEC320 C14 grounded input receptacle. See below for other options.

# **Model Number Key**







For international contact information, visit advancedenergy.com.

powersales@aei.com (Sales Support) productsupport.ep@aei.com (Technical Support) +1 888 412 7832

# ABOUT ADVANCED ENERGY

Advanced Energy (AE) has devoted more than three decades to perfecting power for its global customers. AE designs and manufactures highly engineered, precision power conversion, measurement and control solutions for mission-critical applications and processes.

Our products enable customer innovation in complex applications for a wide range of industries including semiconductor equipment, industrial, manufacturing, telecommunications, data center computing, and medical. With deep applications know-how and responsive service and support across the globe, we build collaborative partnerships to meet rapid technological developments, propel growth for our customers, and innovate the future of power.

PRECISION | POWER | PERFORMANCE | TRUST

Specifications are subject to change without notice. Not responsible for errors or omissions. ©2023 Advanced Energy Industries, Inc. All rights reserved. Advanced Energy®, and AE® are U.S. trademarks of Advanced Energy Industries, Inc.

